

## www.wollin.de

WOLLIN W



Products Services

# YOUR TECHNOLOGY PARTNER

## This is what Wollin stands for



### Economic

The Eco+ spray systems bring our customers significant savings in energy costs, release agent consumption and water usage, along with an economic advantage through the improvements in process quality that are achieved.



Our high-quality products are designed and produced in-house. We are DIN ISO 9001 certified. Our quality management system has been certified since 2002 and we consistently provide products and services that meet customer and regulatory requirements.

Innovative

As a market and technology leader, Wollin is a pioneer in reducing energy and release agent consumption in foundries. We strive to work with our customers and offer them the latest developments in the industry.



We produce 80% of our electricity with our own solar system. Our vehicle fleet is 70% electric or hybrid powered, which are charged with solar power we generate at 18 in-house charging stations.





### There for you worldwide!

As a medium-sized family business, we offer innovative and dependable products, automation technology and special machines in the field of spray technology for die casting foundries. Since its foundation by Dipl.-Ing. Rudolf Wollin in 1973, the Wollin company has stood for optimal solutions in the field of die casting of light metal components - worldwide.

The optimal solution for your application in terms of efficiency of coolant and release agent application is our expertise and strength. Together, we create the ideal solution for your process - from development and order placement to the finished product. With experience and technical know-how, our specialists in sales, design and manufacturing are at your service. We support you all the way to the turnkey end product and beyond. On request, our competent process and application engineers will optimize your process on site, creating optimum conditions for your production to run smoothly.

**FORM TESTING:** Welcome to the foundation of our expertise. For over 35 years, we have been a leader in the development of mold spraying solutions that give you the decisive edge. Choose the mold spraying tooling, mold spraying machine or mold spraying robot solution that fits your needs. A selection of proven control systems and peripherals is also part of our range of products, which is consistently tailored to your application.

**TECHNOLOGY:** For more than 40 years, Wollin Technology has stood as the benchmark in the industry. Your suggestions and our experience are the basis for joint, long-term success.



### **Agencies:**



# THE WORLD OF WOLLIN

ECO ECO O

- Eco+ & Eco Spray 6 – 7
- Modular spraying tools 8 – 17
- Mold spraying machines ESM
  - 18 25
- Spray solutions for large-scale DCM

26 – 29

Robot spraying systems PSR

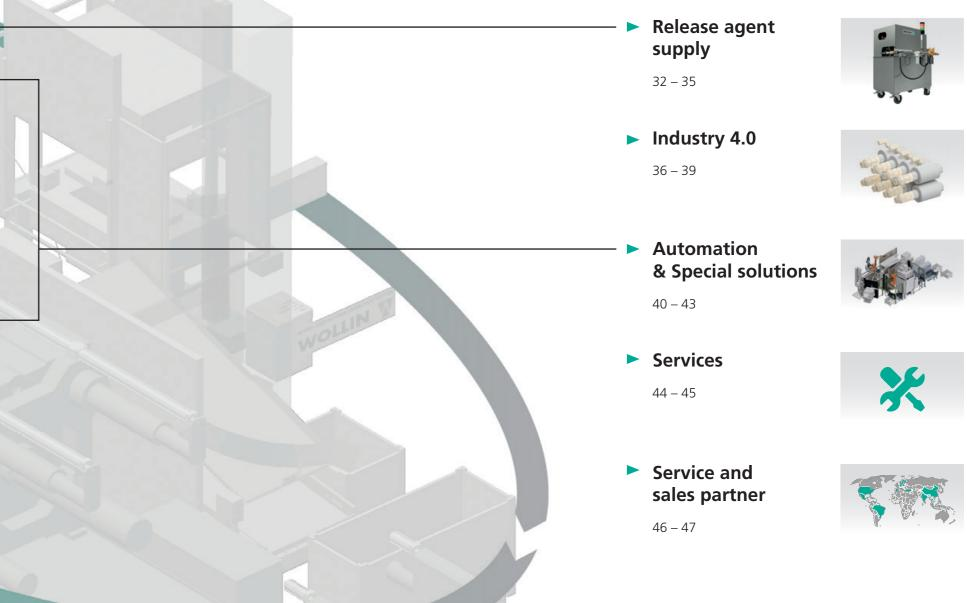
30 – 31











# **EFFICIENT AND ENVIRONMENTALLY FRIENDLY**

# Eco+ and **EcoSpray**

## Spray solutions with savings potential


Estunated savings with microspraying (Eco+) with Wollin EcoSpray:

• Cycle time	20%
<ul> <li>Energy (mold tempering)</li> </ul>	50 - 70%
Compressed air (vol.)	30 - 50%
• Fresh water	99 - 100%
Waste water	100%

Reduction of scrap rate, easier rework, lower maintenance effort, significant increase in die service life up to 300%.

### **Eco+ Application example:** Volumetric spraying with **DDV nozzles**

- Mask spraying tool for suspension strut support
- Number of nozzles: 127
- Release agent consumption per cycle: ~ 8 ml



In the die casting industry, the development of resource-saving technologies is a continuous endeavor. Wollin is taking the lead with the development of the patented Eco+ microspray technology.

### Eco+ and EcoSpray essentially work with two developments:

- Application technology that optimizes the lowest spray quantities possible
- Improved release agents (oil/water-based) which operate at higher temperatures, up to 400°C

The use of oil- or water-based concentrates. combined with Eco+ micro-spray technology, offers:

- Economic advantages
- Ecological advantages
- Production advantages

## Eco

- For Eco spray, the equipment needed is:
- Release agent supply such as OSA 1-50-2 or OSA 2-15
- Expected outcomes using Eco spray:
- Resource-saving
- (when using an appropriate release agent)

- Continuous spraying





- Spraying tool with FSD

- Better part quality
- Longer die service life



All Eco and Eco+ components are marked with a seal in the catalog.

### Eco+

- For Eco+ spray, the equipment needed is:
- Spraying tool with DD or DDV nozzles
- Release agent supply such as OSA 1-50-2 or OSA 2-15
- ECO-prepared mold spraying machine (ex works or retrofitted)
- Pressure boosting station if air pressure network < 7 bar (only for DDV nozzles)

- Expected outcomes using Eco spray:
- Resource-saving (when using an appropriate release agent)
- Better part quality
- Longer die service life
- Lower release agent consumption
- Higher process reliability

Conventional

Hybrid spraying

- Volumetric spraying



Eco+

Microspraying

### Spraying methods compared:

compared	Water-based release agent	Water-based release agent	Release agent concentrate
Casting weight (complete)	5.000 g	5.000 g	5.000 g
Cycle time	63 sec	60 sec	54 sec
Release agent consumption	2,7 l/cycle	55 ml/cycle	4 ml/cycle
Spray nozzle Spray	SD nozzle continuous	FSD nozzle continuous	DD/DDV nozzle volumetric

**EcoSpray** 

spraying


Minimum quantity

# Modular system

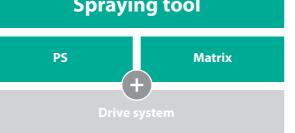
## Step by step to the perfect solution

### We make the decision simple


- Easy to assemble modular design
- Flexible to use
- Adaptable to your mold with standard modules
- Process-safe due to permanent fixing of all mold-specific settings
- Cost-effective due to the use of standard components











# **PowerSpray**

makes short work of it worldwide

### **PowerSpray spraying tools**

The spraying tool consists of distribution system (PS 16 or PS 25) which is the backplane that the spraying and blow off strips are mounted too. The modularity of the system allows for spray zone configuration to optimize die spraying.



- High process reliability and reproducibility due to mask spraying tools without tubes • Cost-effective due to use of standard modules






- Easy assembly due to proven modular system
- Flexible due to large parts catalog, individually adaptable to any shape
- High performance due to large media throughput



- Easy assembly due to proven modular system
- Lower weight due to compact design
- Higher spray density due to double & combination bars
- Can be combined with PS16 standard
- High process reliability and reproducibility due to mask spraying tools







- PS16 system with expandable spray tool option
- Simultaneous spraying of both mold halves
- High throughput of release agent and blow-out air
- High process reliability and reproducibility due to mask spraying tools without tubes
- Simple assembly due to proven modular system



- High performance blow-off and spraying due to increased size of air and lube porting
- Suitable for medium and large die casting molds
- Can be used on ESM3 and ESM4
- Can be combined with PS16 and PS16c
- High process reliability and reproducibility due to mask spraying tools
- Easy assembly due to proven modular system

- Designed for small to medium die casting molds







## Matrix

- Individual spraying of the mold sections by switching individual nozzles or nozzle groups on and off
- Individually controlled nozzles
- Suitable for small part runs with many mold changes
- One spray tool with multiple programs for different parts

### Each nozzle can be switched individually via the PC3 spraying machine control system

- Release agent reduction
- Gentle on the mold
- When changing die, only the spraying program needs to be changed
- Suitable for small as well as large series




# Spray nozzles

### **Dosing sets**

- Wide selection of spray nozzle configurations
- Spray nozzles can be configured with any spray tip
- There are two types of conventional spray nozzles:
- External mixing principle (SD-A-02+..., SD-A-03+..., SD-A-04+...)
- Internal mixing principle (SD-I-02+..., SD-I-03+..., SD-I-04+...)

	SD12	SD13	SD14
Quantity regulation	exchangeable dosing set	fixed dosing screw	-
Construction	Standard	Standard	Compact
Adjustment of flow rate per nozzle	Limitable via dosing sets, overview see page 16	Steplessly adjustable via throttle screw	Volume flow adjustable via release agent pressure
Ball nozzle	freely selectable	freely selectable	freely selectable
for PS16	х	х	х
for PS16c			x
for PS16XL	х	х	х
for PS25	х	х	х
for ECO			
Weight per nozzle	0,114 kg	0,177 kg	0,08 kg











х

0,194 kg

	FSD	DD	DDV
Quantity regulation	stepless, fine adjustability	fixed filling quantity per cycle, manual venting	fixed filling self-venting
Construction	Standard	Standard	Standard
Adjustment of flow rate per nozzle	infinitely finely adjustable	Integrated tank volume, can be further reduced via adjustment screw	Integrated can be furt adjustmen
Ball nozzle	freely selectable	freely selectable	freely selec
for PS16	х	х	х
for PS16c	х	х	x
for PS16XL	х	х	х
for PS25	х	х	х



Х

0,189 kg



g quantity per cycle,

Standard
Integrated tank volume, can be further reduced via adjustment screw
freely selectable
х
х
Х
х
х
0,202 kg



### **ECO-Series**

• ECO spray externally mixing nozzles offered:

### • FSD:

- Efficient release agent application
- Produces a finely atomize and continuous spray pattern that can be precisely adjusted
- Optimally suited for the smallest release agent/dispensing quantities
- Applications for use in mask and sweep spraying
- Support of the cooling process possible
- DD/DDV:
- Adjustable volumetric spraying
- Nozzles with different chamber volumes (DD/DDV 3, 4, 5), which can be fine tuned via adjustment screw
- Designed for mask spray tools to spray with maximum efficiency
- DD for smaller spraying tools, DDV for more complex applications.

# Spray nozzles

### **Dosing sets**

Our SD2 and SD12 spray nozzles (internal mixing and external mixing nozzles) must be equipped with dosing sets that allow a defined flow volume depending on the release agent pressure. For flexible applications we offer an adjustable dosing set which allows a stepless change of the volume flow.

Туре	DB-0-04	DB-1-06	DB-2-08	DB-3-10	DB-4-12	DB-5-16	DB-6-20	Adjustable
Bore Ø diameter	0,40 mm	0,60 mm	0,80 mm	1,00 mm	1,20 mm	1,60 mm	2,00 mm	0,17-1,36 mm
Identification feature	Head without puncture	Head with one puncture	Head with two puncture	Head with three puncture	Head with four puncture	Head with five puncture	Head with six puncture	Stainless steel housing
	0	0	0	0	0	0	0	



# Ball nozzles

- Can be mounted on spray nozzles according to requirements to produce different outputs and spray patterns
- Possible spray patterns: Point jet and flat jet in different forms.
- Point jet ball nozzles
- Available in different performance classes
- Angle nozzles with medium and large spray angle KD-A-06-S

### New additons

Flat jet ball nozzles KD-A-L-04 & KD-A-L-06

- reproduces geometries
- spray pattern corresponds to a rectangle (flat jet)
- different performance classes 0,4 and 0,6mm, others on request

Ball nozzle type	KD-A-04	KD-A-06	KD-A-08	KD-A-10	KD-A-15	KD-A-20	<b>KD-A-06-S</b> (Spray angle medium)	<b>KD-A-06-S</b> (Spray angle large)	KD-A-L-04	KD-A-L-06
Spray pattern	Point jet	Point jet	Flat jet	Flat jet						
Bore diameter of parting agent bores	0,40 mm	0,60 mm	0,80 mm	1,00 mm	1,50 mm	2,00 mm	0,60 mm	0,60 mm	0,40 mm	0,60 mm

# MOLD SPRAYING MACHINES ESM

# Efficient Spray 🐻 🐻 Machine (ESM)

## Makes short work of the process

### **Arguments that pay off!**

- Increase in payload with unchanged space requirement.
- Easier integration of flow measurement, pressure monitoring and control, Eco-Spray, etc.
- Compact integration platform more cost-effective options
- Interchangeable with predecessor series
- Spraying tool adaptation compatible with previous series
- Easier maintenance
- New concept for air and medium guide
- Optional preventive maintenance Industry 4.0
- Operation through the die casting machine or by means of a tablet or cell phone

The ESM series is the trend-setting new development of the previous PSM spraying machines. The ESM 2, 3 and 4 linear sprayer machines are available.

WOLLIN V

- Sepa
- Air fl
- Spray

And a second					
Technical data	ESM 2	ESM 3	ESMT 3	ESM 4	ESMT 4
DCM range (kN)	1.600 - 10.000	5.600 - 20.000	5.600 - 20.000	20.000 - 62.000	20.000 - 62.000
Drive system	AC-Servo	AC-Servo	AC-Servo	AC-Servo	AC-Servo
Vertical stroke (mm)	800/1000/1300	1300/1600/2000	1300/1600/2000 (telescope)	2000/2500	2200/2800 (telescope)
Horizontal stroke (mm)	800/1000/1200/Assembly stand	1000/1200/1600/2000	1000/1200/1600/2000	2000/2500	2000/2500
Controllers	PC3	PC3/PC84	PC3/PC84	PC3/PC84	PC3/PC84
Spraying circuits single & combined, can be switched on & off	4 Spraying circuits	6 Spraying circuits	6 Spraying circuits	8 Spraying circuits	8 Spraying circuits
Afterblowing circuits single & combined, can be switched on & off	4 Afterblowing circuits	6 Afterblowing circuits	6 Afterblowing circuits	8 Afterblowing circuits	8 Afterblowing circuits
High pressure circuits	2 High pressure circuits	2 High pressure circuits	2 High pressure circuits	2 High pressure circuits	2 High pressure circuits
Compressed air connection	2 x 1"on ESM 1 x 2"at pressure control / air connection set	2 x 1" on ESM 1 x 2" at pressure control / air connection set	2 x 1" on ESM 1 x 2" at pressure control / air connection set	2 x 1" on ESM 1 x 2" at pressure control / air connection set	2 x 1,5" on ESM 1 x 2" at pressure control / air connection set
Separating agent connection	1/2" for mixture 3/8" for concentrate	1" for mixture 3/8" for concentrate	1" for mixture 3/8" for concentrate	1" for mixture 3/8" for concentrate	1" for mixture 3/8" for concentrate
Separating agent pressure	2 - 8 bar	2 - 8 bar	2 - 8 bar	2 - 8 bar	2 - 8 bar
Spray & afterblow air	2 - 8 bar	2 - 8 bar	2 - 8 bar	2 - 8 bar	4 - 8 bar
High pressure blow circuit	4 - 8 bar	4 - 8 bar	4 - 8 bar	4 - 8 bar	4 - 8 bar
Separating agent flow rate	10 l/min at 6 bar	10 l/min at 6 bar	10 l/min at 6 bar	50 l/min at 6 bar	50 l/min at 6 bar (8 circuits)
Air flow rate	1500 Nm³/h	1800 Nm³/h	1800 Nm³/h	3000 Nm³/h	3000 Nm³/h
Spraying head weight	45 kg	100 kg	130 kg	200 kg	280 kg









# MOLD SPRAYING MACHINES ESM


Technical execution	ESM 2	ESM 3	ESMT 3	ESM 4	ESMT 4	
Power transmission	Via rack and pinion for both axes. Rob sequences, short cycle times, high avai		with high output torque and high efficie	ncy. Maintenance-free Siemens AC servo	drives guarantee highly dynamic motion	
Guides	Stainless machine tool guides. Wipers on both sides and side seals on the bearing blocks keep out dirt and contain grease lubricant. Guide elements are large dimensioned to ensure long service life at maximum stroke.					
Lubrication of bearings and guideways	Automatic progressive central lubrication with electric pump, reservoir and monitoring for the drive and guide elements of both axes.					
Pressure control unit	Spray air pressures can be continuously	programmed via the control system. Opt	ion: SL control with pressure boosting (EC	0)		
Painting	Mold spraying machine: RAL 7035 - Ho	oods water blue (turquoise) RAL 5021 - Co	ontrol cabinet and accessories: RAL 7035 I	ight grey		



Axis data	ESM 2	ESM 3	ESMT 3	ESM 4	ESMT 4
Speed	0,01 - 2,0 m/s freely programmable for both axes	0,01 - 2,2 m/s freely programmable for both axes	0,01 - 2,2 m/s freely programmable for both axes	0,01 - 2,0 m/s freely programmable for both axes	0,01 - 2,0 m/s freely programmable for both axes
Positioning accuracy	< +/- 0,5 mm				
Repeat accuracy	< +/- 0,1 mm				



New concept for medium and air flow.



Compact integration platform, the essential functions are located on the horizontal axis.



Easy replacement of wear elements due to drawer design.

Since the trend in die casting is towards resource-saving micro-spraying, the supply line for the release agent concentrate is already integrated in the machine. Thus, the upgrade to the Eco-Spray option and the use of metering nozzles are considerably simplified.



## CONTROLLERS

# **Process Control**

## Simple operation, full control



### The choice is yours:

The user interface of Wollin controls is tailored to the spraying application. The intuitive operating concept allows you to create spraying programs with predefined commands without programming knowledge. The easy learnability and the same user interfaces for spraying machines, metal dosing systems, release agent supply systems and gantries enable the user to achieve better results in a short time.

The display of process data, as well as the integrated Industry 4.0 capabilities allow networking with the die casting machine, as well as external access via remote maintenance (if requested by the customer).

Wollin controllers and operator panels are designed to withstand the rigors of everyday foundry use.

# PC3 Process Control

- Further development of the proven PC2 with modern, HTML-based operating concept
- Platform-independent display in the browser for different screen sizes
- Spray programs still compatible with PC2, programs will work with predecessor systems
- $\rightarrow$  Well equipped for future tasks

### Drive concept

- Mains recovery of braking energy for reduced power consumption
- Extended temperature range enables operation without cooling unit in almost all cases



### **Control system**

- Modern Beckhoff control hardware with Intel
- Dual-Core CPU and Windows10 IoT
- New drive concept with Siemens drive controllers and
- extended diagnostic and evaluation options
- Integrated safety functions

### Integration possibilities

- Multiple interfaces for interlinking with die casting machine (standard Profi net)
- Interface for data integration and Industry 4.0 applications (Ethernet, OPC UA) as standard also enables simple integration and remote control in other operating concepts
- Extensive data collection (optional) and diagnostic features available
- Optional secured remote maintenance access



### **PC84 Process Control**

### The CNC control from SIEMENS

- SINUMERIK 840DSL
- Configurability according to customer requirements
- Real path control
- Absolute positioning
- DIN programming or dialog-supported programming switchable
- Data backup via network and USB possible



# CONTROLLERS

Controller	PC3 Process Control	PC84 Process Control	Controller	PC3 Process Control	PC84 Process Control
Controller principle	PC controller with bus system (Beckhoff company) installed in the switch cabinet	SINUMERIK 840D SL CNC hardware NCU 710.3 PN with PLC 317-3PN/DP The Sinumerik 840D-sl controller unites CNC, PLC and communication tasks in one NCU component group. Power supply module and motor modules are connected to the NCU via Drive Clig	Process technology option	Programming of air and medium pressures, separating agent flow measurement with analysis features	Programming of air and medium pressures separating agent flow measurement with diagnosis
Processor	Intel Celeron 1 GHz		Visualization	Detailed status data of the machine and interlinking signals with plain text and graphics	Detailed status display of machine and interlinking signals with plain text and graphics Display of the current processes
Memory	128 MB Compact Flash Program memory	User program memory CNC 3 MB, PLC 512 KB System software NCU on CF card Memory expansion and data exchange via USB stick.		Detailed display of all current process status data Fault and warning messages with description of cause and troubleshooting	Fault and warning message with description of cause and troubleshooting as well as message history
Operating device	Ketop C155 10,1'' TFT Display (16:10) LED-Backlight WXGA 1280x800	Handheld Terminal HT8 Round shape with an extremely robust IP 65 housing with fully graphic 7.5" TFT colour display 640 x 480 (VGA), touch screen, membrane keys, override rotary switch. Emergency-stop pushbutton and 2 enabling pushbuttons for left- and right-handed users. Simple insertion or removal during operation	Safety	Personnel and machine protection concept according to CE / UL Monitoring by two-channel hardware functions, 3-stage enabling switch Machine stop button	Personnel and machine protection concept according to CE, monitoring by two-channel hardware functions and ergonomically arranged enabling switches, EMERGENCY STOP button two-channel, programming interlock by password
		(Hot Plug and Play), without triggering an emergency stop in conjunction with the PN Plus connection box.	Axis controller	2-axis controller with infinitely variable programmable speeds Interpolation of axis movements	Multi-axis path controller for interpolation of axis movements, infinitely variable programmable speeds.
User interface	Windows 10 IoT Enterprise Touchscreen: capacitive		Interfaces to DCM	DISPO 20 (Hardware)	DISPO20 (hardware) or DISPO25
Option Operation in		OP010 with TCU and machine control panel MCP483 IE OP010: Membrane keyboard, screen fully		DISPO 25 (Profibus or ProfiNet)	(Profibus or Profinet)
switch cabinet		graphics capable, 10.4", STN, colour display, 640x480 (VGA), USB port on front panel <b>TCU:</b> SINUMERIK 840Dsl TCU 30.3 (Thin Client Unit)	Profibus/ProfiNet (option)	For partial integration with DCM and for extended controller function	
Programming	Operator guidance through plain text and graphic display, simple creation and management of spray- ing programs Teach function or value input, programming in automatic mode		Data backup	Data storage on CF card in the controller Data exchange via USB stick	Via USB stick to HT8 or OP10
Option	Offline programming on office PC		Switch cabinet size	600 x 500 x 2000 mm (B x T x H) 800 x 600 x 2000 mm (B x T x H) for ESM 4	800 x 500 x 2000 mm (B x T x H) inkl. 200 mm socket
Programming functions	Integrated basic position program, Mold limitation: horizontal and vertical individually programmable, integrated function Axial approach	Integrated basic position program, Mold limitation: horizontal and vertical individually programmable, integrated function Axial approach	Switch cabinet weight	170 kg	220 kg
	with mold open or two separate start signals,	with mold open or two separate start signals, Graphical selection of spraying circuits and auxiliary functions.	Protection class	IP 54	IP 54
	graphical selection of spraying circuits, help function via plain text		Operating device	portable	portable
			Dimensions: Weight: Protection class Length of connecting cable:	D = 250 mm 1250 g IP 65 10 m	D = 290 mm 1.9 kg IP 54 10 m highly flexible




# SPRAY SOLUTIONS FOR LARGE-SCALE DCM

# Spray portals 🐱 🐱

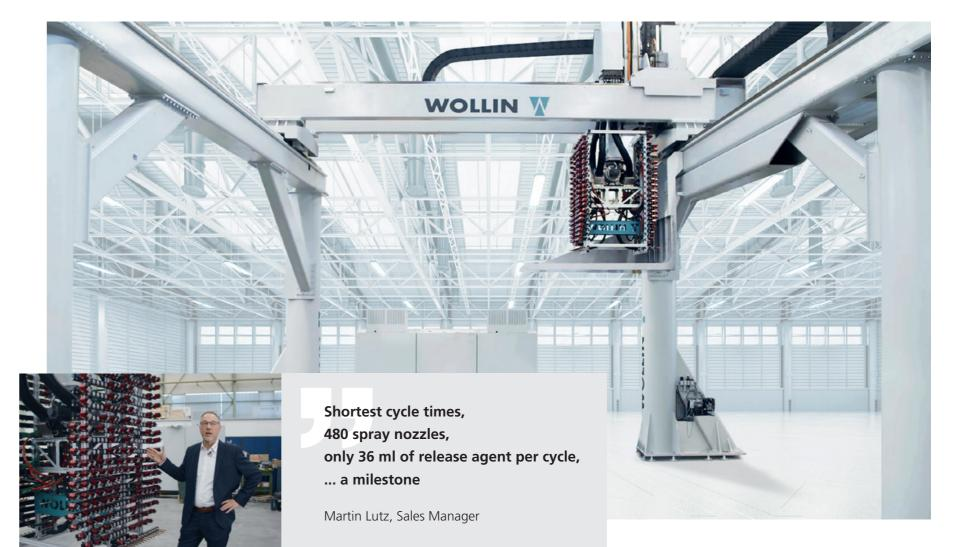
# The path to the future is set

# Freestanding gantry for vibration-independent assembly

The change in the automotive industry to e-mobility, as well as the appearance of new players, pose new challenges for die casting. The new machine generations are much larger. Here, various solutions for die casting machines >5,000 tons are possible and can be individually assembled according to requirements.








# SPRAY SOLUTIONS FOR LARGE-SCALE DCM

### Highly dynamic **3-axis heavy-duty gantry for large DCM**

For spraying large molds, we have overcome one of the challenges: we have constructed the largest, highly performace spray gantry ever built. It has the shortest cycle times and improves the foundry's CO2 emissions by minimizing release agent consumption. There is virtually no energy loss due to spraying.

This spray tool has approximately 480 spray nozzles, consumes 36 ml of release agent per cycle and sets a new milestone in spraying technology.

DCM type	> 5.000t	Max. Speed	3,5 m/s
Vertical stroke	3.500 mm	Acceleration	3,5 m/s <sup>2</sup>
Horizontal stroke	3.300 mm	Rotation axis	270°
Portal stroke	8.000 mm	Swivel axis	180°
Payload	400 kg	Rotation speed	120°/s



Mask spray tool for battery case

- High speed
- Large payload
- Economical solution

# DCM 1 Vertica Horizo Payloa



### Linear axes vertical telescope

### Gantry horizontal axes with bridge

High speed


DCM type

Vertical stroke

Horizontal stroke

- Large payload
- Flexible and service-friendly solution
- Optionally with rotary/swivel axis

type	> 5.000t
cal stroke	3.100 mm
zontal stroke	3.000 mm
bad	400 kg



> 5.000t

3.000 mm

3.000 mm



# **ROBOT SPRAYING SYSTEMS PSR**

# **PowerSpray** Robot

## The right solution for every task



- Flexible robotic system
- Individual spraying of the mold by "propelled spraying"
- 1 spraying tool for several molds
- Only the spraying programme must be changed
- Hose package protected in the protective tubing

LE OILIN .					3	±
		F		• •		~
	Ĭ			MOL	MOF	4

Fig.: PSR2 FS-E

Maximum flexibility in spraying.

Model	Cycles	Sepa- rating agent	Blow- ing circuits	Spraying nozzles max.	Blow nozzles	Length	DCM- range (kN)
PSR1 FS	2	1	2	8	4	180	800 - 5600
PSR2 FS-A	4	2	2	32	8	280	1600 - 20000
PSR2 FS-B (Spraying cycles vertical)	4	2	2	32	8	330	1600 - 20000

- Media transfer station with valve unit to control the spraying and blowing circuits
- Air connection set
- Optional: pressure controller for spraying air pressure is programmable via the robot control
- Combination with part gripper is possible for removal of the cast part
- Option: Automatic rinsing cycle

- Adapter with connecting flange for robot hand



# PSR 2/3/4 MS For mask spraying tools

- Assembly of universal spraying tools and mask spraying tools individually adapted to the mold
- Reduced spray cycles when using mask spraying tools
- Strong spraying and blow air
- Short set-up times
- Size of PSR depends on application and size of die casting machine
- All spraying tools equipped with 2 additional high-pressure blowing circuits to blow the mold dry and clean in the shortest possible time
- Large hose package in protective hose for supply to mask spraying tools

Model	Cycles	Sepa- rating agent	Blowing circuits	Spraying system	Weight	DCM- range (kN)
PSR2 MS	4	2	2	PS16	14 kg	1600 - 10000
PSR3 MS	6	3	2	PS16	32 kg	5600 - 20000
PSR4 MS	8	4	2	PS25	32 kg	16000 - 55000
PSR4 MS-II	8	4	2	PS25	40 kg	25000 - 55000 (for large molds)

- Adapter with connecting flange for robot hand
- Dirt filter system for the separating agent fuel line
- Pressure controller for spraying air is programmable via the robot control
- Robot user interface with WOLLIN spraying software

## **RELEASE AGENT SUPPLY**

# MDA or OSA

## Always perfectly dosed

### Fully automatic release agent dosing, mixing and supplying to the die spraying machine

- Extensive range of release agent supply systems
- Wollin has the right solution for every budget and application solution
- From the version with pressure control to the high-end version for several DCM
- Constant spray parameters
- Special solutions available for centralized supplies.



Air p Wate Wate Outpu

Air co

Press

Fill le

Fill lev

Mixin Separ max. Powe

The right die lube mixing and supply

	MDA20	MDA25	MDA40	MDA60	MDA65
connection	1/2"	1/2 "	1/2 "	1/2 "	1/2"
pressure / bar max.	8	8	8	8	8
ter connection	1/2″	1/2″	1/2″	1/2″	1/2″
ter pressure / bar	2 - 8	2 - 8	2 - 8	2 - 8	2 - 8
put separating agent	1"	1″	1″	1″	1"
sure separating agent / bar max.	8	8	8	8	8
level concentrate / l min max.	20 - 100	30 - 125	20 - 100	20 - 100	30 - 125
level mixture / l min max.	30 - 50	38 - 71	32 - 50	32 - 50	38 - 71
ing ratio / %	0.5 - 2.5	0.5 - 16	0.5 - 2.5	0.5 - 2.5	0.5 - 16
arating agent consumption / l c. / cycle	10/ cycle	10/ cycle	60 l/min	60 l/min	60 l/min
ver connection / V	24 (chaining)	24 (chaining)	24 (chaining)	400	400



### Separating agent mixingdosing-installation with downstream pressure control.

- Proportional dosing pump, fine dosing, accuracy  $\pm 5\%$
- Separating agent mixture supply by means of downstream pressure control
- Adjustable medium pressure 2-8 bar
- Automatically fresh mixture

### Separating agent mixing and dosing system with electric peristaltic dosing pump and downstream pressure control.

- Electric peristaltic dosing pump, fine dosing, accuracy  $\pm 1\%$
- Separating agent mixture supply by means of downstream pressure control
- Economical based on reliable mixing ratio settings thereby stabilizing the casting process with consistent release agent mixture.

### Separating agent mixing and dosing system with downstream double diaphragm pump.

- Proportional peristaltic pump, fine dosing, accuracy  $\pm 5\%$
- Separating agent mixture delivery by means of double-membrane pump and downstream pulse damper
- Adjustable medium pressure 2-8 bar

### Separating agent mixing and dosing system with downstream submersible pump.

- Proportional dosing pump, fine dosing, accuracy  $\pm 5\%$
- Separating agent-mixture delivery by submersible pump with pump drive
- Adjustable medium pressure 2-8 bar
- Automatically fresh mixture
- Medium pressure independent of system pressure

Separating agent mixing and dosing system with downstream submersible pump and electric peristaltic dosing pump.

- Electric peristaltic dosing pump, fine dosing, accuracy  $\pm 1\%$
- Separating agent-mixture delivery by submersible pump with pump drive
- Medium pressure individually adjustable
- mixture is only produced when required, a fresh emulsion is continuously available.

# **RELEASE AGENT SUPPLY**

### MDA100-CE/UL

Separating agent mixing-dosinginstallation with electronic concentrate dosing

The mixing & dosing system generates the mixture of water and concentrate. A user-friendly touch interface allows mixing and pressure ratios to be adjusted as required.

- Mixture stored in storage tank
- Fresh mixture, when needed; Separation is prevented with stirring motor
- Mixing ratio and pressure are programmable
- Visualization of the operating parameters on touch screen
- Can be used for several machines
- Measurement of flow rate and pressure
- Electronic dosing pump
- High-pressure inline pump with pressure control for mixture supply
- Optional: Turbidity sensor, indicator light, level column, purging cycle, double-membrane pump (concentrate)

Operating pressure / bar adjustable	3 - 8
Mixing ratio	1:20 - 1:200
Flow rate max. I / min	100
Dosing accuracy / %	1 - 2
Output separating agent	G 1″
Water connection	G 1″
Concentrate connection	G 1″
Controller	Siemens S7-1500
Connection power / kW	7,5
Weight / kg (unfilled)	290



### **OSA1-50-2**

### Concentrate spraying unit for EcoSpray technology.

- Pneumatically pressurized
- 50 litres capacity
- Stainless steel
- Incl. 10 m air hose
- Incl. 10 m Cable
- Medium pressure adjustable between 0.15-7bar
- Continuous fill level detection
- Fine pressure regulator for separating agent pressure
- Pressure relief valve to protect against excessive pressures
- Mobile
- Manual filling
- Strainer in center duct, mesh size = 0.25mm
- Leakage monitoring
- Siemens controller with status lights
- Button for error acknowledgment
- Interface with fault message and cycle stop
- Connection for flushing/rinsing line to ESM/PSR/tool

Container capacity / I	50
Container capacity effective / I	35
Operating pressure / bar max.	7
Compressed air connection	1/4″
Output separating agent	1/2″
Water connection (flushing line)	1/2″
Power connection / V	24
Weight / kg (unfilled)	30



- contamination and other influences machine (ESM, PSR) with water using a 3-way ball valve

- Control cabinet protecting against - Signal lights on the control cabinet - Integrated rinsing line: Rinsing of the



### **OSA2-15-C**

### Concentrate spraying unit for EcoSpray technology.

- Release agent supply analogous to OSA2-15 (properties unchanged).
- New practical features:

Tank capacity / I per container	15
Fill level min max. / l	2 - 15
Compressed air supply / bar max.	3
Compressed air connection	1/8″
Output separating agent	3/8″
Water connection (flushing line)	1/2″
Power connection / V	24
Weight / kg (unfilled)	70



## **OSA2-15**

### Concentrate spraying unit for EcoSpray technology.

- Pneumatically pressurized
- Container with 2x15 litre capacity
- Stainless steel
- Incl. 10m air hose NW6.3
- Incl. 10m Cable 2W1.4
- Fine pressure regulator for separating agent pressure 0.15-3 bar
- Double-membrane pump for alternating filling of the containers, thus uninterrupted production
- Electrical sensor for level monitoring
- Indicator light lack of separating agent
- Leakage monitoring

Tank capacity / I per container	15
Fill level min max. / l	2 - 15
Compressed air supply / bar max.	3
Compressed air connection	1/8″
Output separating agent	3/8"
Power connection / V	24
Weight / kg (unfilled)	70



# INDUSTRY 4.0

# FlowControl


## makes process accurate worldwide

### Flow measurement of the release agent quantity

- Automatic flow measurement per cycle
- Target / actual comparison of flow rate values
- Message in case of deviation above the permissible value
- Signal cycle stop in case of deviation
- Visualization of process data with storage for quality statistics
- Non-contact flow sensors (magnetic inductive)

### **ESM: Flow Sensor Flow Control** for Air & Release Agent (Optional)

On the new ESM machines, the flow sensor is installed directly on the machine horizontal unit (optional).



### ESM4 Horizontal unit configured with optional air and lube measurement meters

Meas



### Total air flow measurement (all spray circuits)

Compressed air consumption monitoring for total volume used per cycle. Process values are shown on the display of the flow sensor and on the PC3 control.

asuring range	3700 m³/h
uracy (within measuring range)	± (3 % MW + 0,3 % MEW)
eatability [% of measured value]	± 1,5 % MEW
npressive strength	16 bar



Flow measurement air

### Flow measurement of release agent per spray circuit

Each spray circuit can be measured individually.

Measuring range	0,125 l/min
Accuracy (within measuring range)	± (0,8 % MW + 0,5 % MEW)
Repeatability [% of measured value]	± 0,2% MEW
Compressive strength	16 bar



Flow measurement release agent

Flow measurement per spray circuit for machines with PC3 control system

- 4/6/8 circuits
- Minimum and maximum quantity in liters can be defined for each circuit

OK	1/1 Formbe	grenzung		Menu	_	Section .	_
		Ist		+		Mn	Мак
Teach X-	Teach X+		00000	1800.0	Mittel 1 (7)	0.000	0.000
					Mittel 2 (7)	0.000	0.000
Teach Y-	Teach Y+		0.0000	1805.0	Mittal 3 (I)	0.000	e 000
					Mittail 4 (0)	0.000	0.000
					Mittal 5 (7)	0.000	0.000
					Mittal 6 (I)	0.000	0.000
			Durchfluss	Start- optionen	Mittail 7 (I)	0.000	0.000
			h	opuonen	Mittel 8 (T)	0.000	6.000

Control flow measurement

# **INDUSTRY 4.0**

# Stand-alone device with flow measurement

### up to 5 sensors with control S7

- 1-4 sensors for release agent 1 sensor for concentrate
- Serves for measuring point monitoring
- Minimum and maximum limits are adjustable
- Display of the flow rate
- 2000 values can be stored per channel
- Non-contact flow sensors (magnetic inductive)
- Visualization of process data with storage for quality statistics
- Optional:
- Flow meter with reducer
- With pressure switch for display of actual pressure


Measuring range	0,150 l/min
Accuracy (within measuring range)	± (0,8 % MW + 0,5 % MEW)
Repeatability [% of measured value]	± 0,2% MEW
Compressive strength	16 bar



# Concentrate flow measurement

We use a flow meter that determines the flow volume of liquids.

- Non-contact measurement
- Measurement of conductive and non-conductive liquids
- IP65, fully potted



Flow meter for ESM4

Measuring range	8-3000 ml/min
Accuracy (within measuring range)	$\leq$ ± 1% MW ± 0,15% MEW
Repeatability [% of measured value]	≤ 0,5% MEW
Compressive strength	7 bar



Flow meter on ESM



# **OPC UA**

### **Communication via OPC UA**

In the digital production world, machines from different manufacturers must be able to communicate with each other using uniform standards. For this purpose, universal protocols such as OPC Unified Architecture (UA) will be used in industry in the future. This represents a standard for platform and manufacturer-independent data exchange with a service-oriented architecture. The protocols commonly used in the IT world such as TCP, http(s) or, in the future, new protocols used in cloud applications such as MQTT are used as the transport layer.

In order for the systems of a casting cell to understand each other across manufacturers, additional standards are required, the so-called OPC UA Companion Specifications. These are currently being developed in international working groups.

In the future, this will open up new networking possibilities:

• For the integration of our equipment and measuring systems into the die casting cell, an OPC-based interface will be created in addition to the established fieldbus solutions, which will enable a deeper integration of all components into the die casting machine control system or into the cell control system. The aim here is to achieve the most extensive plug-and-play networking possible and to be able to operate the entire cell from a single location.



• The acquisition of machine and process data from all components for the purpose of process control and optimization, quality assurance and predictive maintenance.

Wollin's machine controllers already offer these capabilities, and we are constantly developing the functionalities further.

# **AUTOMATION & SPECIAL SOLUTIONS**

# Special solutions

The right solution for every need.

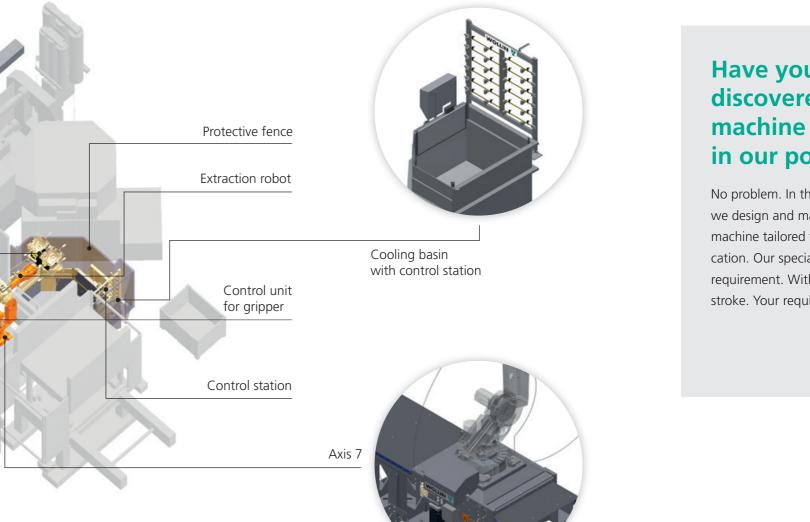
From individual units to complete cells.

## **Perfect interaction**

With our automation components, we can build up your productivity efficiently and reliably. Our qualified employees in the design department will be happy to create a concept that fits your requirements.

	Mold spraying machine with spraying tool	
	Control cabinets	
Combination gripper		
	Conveyor belt	
	with reject chute	





### Have you not yet discovered the perfect machine for your needs in our portfolio?

No problem. In the area of special designs, we design and manufacture the mold spraying machine tailored to your very special application. Our special solution for your special requirement. With additional horizontal/vertical stroke. Your requirement, our incentive.

# **AUTOMATION & SPECIAL SOLUTIONS**

### **Removal automation**

 Removal • Insert - part feeding • Check for completeness/preliminary check Cooling with the part water/air/spray cooling Preliminary deburring hotspots/ heat pockets/ Deburring biscuit Marking • Discharging chute/conveyor belt Palletising Safety guard Engineering Scribe-/Stylus-and Laser marking

## Spray cooling

- Cooling of the castings by finely sprayed water, thus homogeneous cooling
- Water evaporates on the casting and is not carried
- Targeted cooling of





The Wollin metal dosing units **WL 1 - 4** were specially developed for automatic metal feeding of die casting machines and for gravity die casting machines up to 80 kg scoop weight. The space-saving design of the devices is achieved through an assembly stand, thereby eliminating the need for modifications to the die casting and mold spraying machine.

- The vertical axis is tiltable, providing easier access to the filler opening in the machine plate
- Maintenance free ladling system
- Universal flange for all common ladling devices

Туре	Vertical lift	Maximum scoop weight
WL1	1200 mm	5 kg
WL2	1500 mm	15 kg
WL3	1800 mm	35 kg
WL4	2200 mm	80 kg

## SERVICES

For the optimization of your casting cell, our experienced process engineers are at your disposal



### **Customer service**

Contact the technical office service for support by e-mail / telephone 07:00 - 16:00. On-site service by our service technicians and representatives can be requested too. We offer individual user training for newcomers and experienced foundry personnell in the areas of machine maintenance, machine operation and process optimization by our service and process engineers.

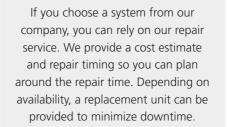


# Maintenance and remote servicing

The high availability of our machines is well known. Consitent maintenance will extend the life of the equipment. We offer maintenance contracts to assist you with properly servicing and maintaining your equipment. We also provide remote maintenance that is used to check the machine control, error analysis and software.



### **Repairs**





### Assembly

Assembly of the machines by our service technicians and our representatives gives you the confidence that the machine is installed according to Wollin standards. Without the proper assembly at your site by our experienced service technicians the quality "Made by Wollin" can not be guaranteed. We offer this service worldwide through our representative.





### Commissioning

Commissioning of the machines by our service technicians and our representatives reassures you that the machine is working properly. Wollin spraying machines are an integral part of a complex system. "Commissioning" of the machine confirms it is working with the rest of the equipment. This means fine-tuning to your satisfaction.



# General overhauls

Many components of our machines are very robust - others require a general overhaul after decades of use. All moving parts are inspected and either refurbished or replaced. On request, we can repaint any equipment to make it look new again. Offers are made in advance to let you make that decision.



# Process optimization

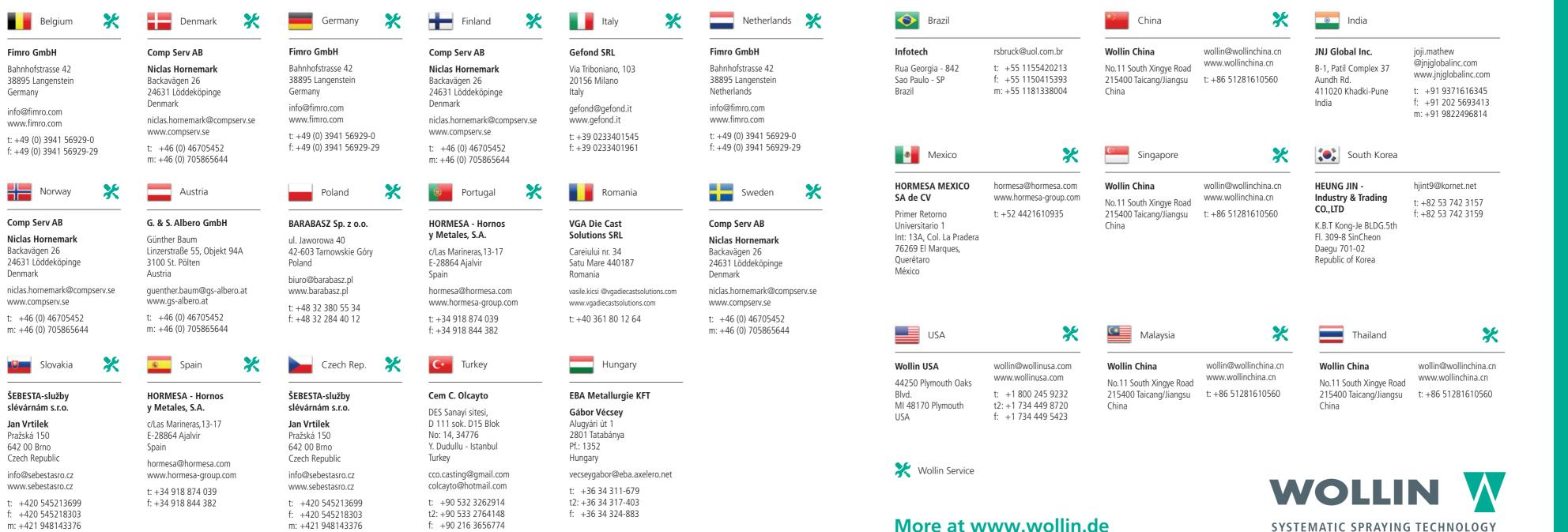
Those who can optimize the process increase profitability. Saving energy, shortening production processes, increasing quality. This is where our comprehensive process consulting and die casting process optimization with a focus on spraying will benefit you. We see ourselves as a development partner for spray technology innovations and visions.



### Process technology

Innovation is entering the die casting industry with great strides. To keep up with the changes, we offer our customers training courses on the subject of spray process technology (spraying in die casting and of metal permanent molds in general). Because only those who keep pace will continue being successful.

### **Agencies in Europe**



### **Agencies Worldwide**

## THERE FOR YOU WORLDWIDE

# SYSTEMATIC SPRAYING TECHNOLOGY

## **Our representations:**





Wollin GmbH Phone: +49 7172 - 9105 0 E-Mail: wollin@wollin.de



Wollin USA Phone: +1 800 245 9232 E-Mail: wollin@wollinusa.com



Wollin China Phone: +86 512 8161 0560 E-Mail: wollin@wollinchina.cn

Wollin GmbH Kiesäckerstraße 23 73547 Lorch Germany Phone +49 71 72 - 91 05 0 Fax +49 71 72 - 91 05 11 wollin@wollin.de www.wollin.de

### Service-Hotline +49 71 72 - 91 05 77

service@wollin.de